

MS-1190 Series (2-needle) MS-1261 Series (3-needle) Feed-off-the-arm, Double Chainstitch Machine

JUKI

MS-1261/ V045S

# **MS-1190/1261** Series

The machine finishes a wide range of high-quality products, from silk to extra heavy-weight materials for jeans.

# **MS-1190** Series Feed-off-the-arm, 2-neeele Double Chainstitch Machine

### MS-1190 (for light-weight materials)



- 1 Needle thread path for promising consistent sewing performance.
- 2 The needle clamp is equipped with a thread guide, thereby preventing puckering.
- O Many different types of improved gauge sets have been prepared. The operator can choose the one best-suited for the type of material to be used.
- 4 Folders indirectly support the production of high-quality products.
- **5** The shape of the bed has been designed for easier handling.

#### **MS-1190M** (for medium-weight materials)

The machine achieves beautifullyfinished seam while preventing puckering and stitch skipping.

# Low-tension stitching ability and improved stitching mechanism prevents puckering.

Both needle thread tension and bobbin thread tension have been decreased after reinvestigation of the double chainstitching mechanism. Furthermore, the stitch dial, gauges and looper have been dramatically improved, thereby forming beautifully finished seams and preventing puckering.

# The machine prevents stitch skipping even when it runs at high speed, ensuring high-quality products.

With its low-tension sewing capability and the best-suited timing among the needle, looper and feed, the machine forms even stitches with consistency at all times. The machine also prevents stitch skipping at a high speed to help promote high-grade manufacuring.

#### The machine is equipped as standard, with newly developed folders which enable the machine to perform stitching with consistency.

Newly developed folders are equipped as standard for the machine. The folders are designed to match the presser foot and allow overlapping material to be fed smoothly under them. They are easy to use and improve consistency in sewing. Many different kinds of folders are prepared in accordance with the materials to be used, ranging from folders for extra heavy-weight materials to medium-weight materials.

#### The machine has improved ease of operation.

The shape of the bed has been designed to allow the operator to handle it with ease. The push-button type stitch length dial has been introduced to change the feed amount. The timings of the feed driving cam and the looper rocking cam can be separately adjusted. All of these features are designed for easier operation and maintenance.



Low-tension sewing ensures balloon stitches with a soft feeling.

# MS-1261 Series Feed-off-the-arm, 3-needle Double Chainstitch Machine

### MS-1261 (for extra heavy-weight materials for jeans) MS-1261M (for medium- to heavy-weight materials)





The machine is the leading double chainstitch machine for heavy-weight materials and achieves higher efficiency in operation and higher quality of finished products.

# The looper tucks the thread without fail, thereby preventing stitch skipping.

The placement of the feed mechanism has been charged to decrease the feed amount when the needle enters the material, thus preventing the needle from bending. The bobbin thread is clamped without fail, thereby producing consistent thread loops. The looper tucks the needle thread without fail, thereby finishing uniform seams.




#### The feed mechanism smoothly feeds the material, thereby allowing the machine to finish seams with consistency.

The number of teeth of the feed dog has been increased so that it can easily catch overlapping material. The shape of the presser foot has been modified to prevent single-sided contact with the overlapped part. The movable needle guard (rear) is provided with a vertical adjusting mechanism. These features contribute to smoother feed of heavy-weight materials, thereby preventing stitch skipping.



N eeds for improved seam quality to support diversified materials are continually increasing. The feed-off-the-arm double chainstitch machine, the MS-1190 and -1261 Series, has been developed in thorough pursuit of the "stitching" of double chainstitches to achieve a low-tension sewing capability! The machine promises the production of beautiful and even stitches free from puckering, stitch skipping and uneven material feed. The machine supports a broader range of materials from extra light-weight materials such as silk and georgette to extra heavy-weight ones such as 14.5 oz denim jeans. The machine is an excellent model which makes the best out of double chainstitching for the high-grade manufacturing of apparel products with increased production efficiency.



Beautifully-finished seams are produced by smoothly feeding the overlapped parts of heavy-weight material.

### The machine provides beautifully-finished seams even when heavy-weight material is used.

Thanks to the thread guide located between the needle bar thread take-up and the intermediate tension release lever, the timing to tense the needle thread can be changed and the bobbin thread tension can be decreased. As a result, the machine is capable of beautiful finished stitches with a soft appearance even when heavy-weight material is used.



#### The machine prevents uneven material feed.

Differences in height between the feed dog and the sole of the presser foot can be appropriately specified and adjusted in accordance with the material thickness. Folders allow the material to be smoothly fed and the cloth puller (optional) has improved fulcrum so that it can run on the material and prevent uneven material feed.



### Many different optional devices, that help improve seam quality and facilitate operation have been prepared for the machine.

# **OPTIONS**


### Cloth puller V045/V046

The cloth puller is an auxiliary tool for smooth feed of the material. The top roller type cloth puller (V045) can be used for medium- to extra heavy-weight materials for jeans. The top and bottom roller type cloth puller (V046) can be used for light- to medium-weight materials. Furthermore, you can choose either a rubber cloth puller that is soft on material, or steel cloth puller that securely clamps the materials.

V045R	Made of rubber	Part No.MAV04500AA0	V046R	Made of rubber	Part No.MAV04600AA0
V045S	Made of steel	Part No.MAV045000A0	V046S	Made of steel	Part No.MAV046000A0



V045S



### Chain-off thread cutter AT27

The chain-off thread cutter is operated by the knee switch or the pedal switch. The chain-off thread cutter comes in three different types in accordance with the types of cloth pullers and whether or not the machine is equipped with cloth puller.

		Pedal switch type	Knee switch type	
	Without cloth puller	Part No.GAT270000A0	Part No.GAT27000CA0	
AT27	For V045	Part No.GAT27000AA0	Part No.GAT27000DA0	
	For V046	Part No.GAT27000BA0	Part No.GAT27000EA0	

### Needle cooler CL-3

The needle cooler is a device to prevent thread breakage caused by a hot needle. The needle cooler equipped with an auxiliary blower (for light-weight materials) available, and this allows the material to be easily rolled in at the sewing start.

0.0	Standard	Part No.GCL030000A0
CL-3	With an auxiliary blower for light-weight materials.	Part No.GCL03000AA0

AT27

### Silicon oil lubricating unit for the needle thread

Silicon oil lubricating unit is an auxiliary device to reduce the frequency of thread breakage caused by a hot needle.

For MS-1190 series	Part No.129-45168
For MS-1260 series	Part No.129-76254



For MS-1261 series



### Pneumatic auto-lifter AK81

The pneumatic auto-lifter helps reduce the operator's fatigue and enables the operator to operate the sewing machine rhythmically.

		Pedal switch type	Part No.GAK810000A0
-	AK81	Knee switch type	Part No.GAK81000AA0

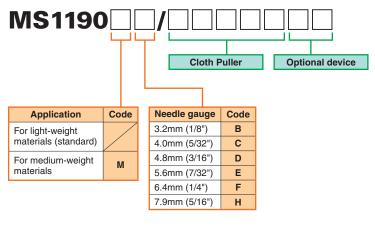
Knee switch type

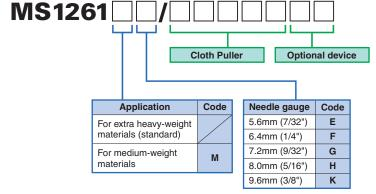
# SPECIFICATIONS

Model name	MS-1190	MS-1190M	MS-1261M	MS-1261	
Application		For medium-weight materials	For medium- to heavy-weight materials	For extra heavy-weight materials for jeans	
No. of needle	2	2	3		
Max. sewing speed	4,000rpm (nor	mal 3,500rpm)	3,600rpm (normal 3,000rpm)		
Needle bar stroke	28.0	)mm	33.2mm		
Needle (at the time of delivery)	SCHMETZ B-64 (Nm80) Nm60~Nm90 ORGAN TV×64-NY (#12) #8~#14	SCHMETZ B-64 (Nm100) Nm80~Nm120 ORGAN TV×64-NY (#16) #12~#19	SCHMETZ UY128GAS (Nm120) Nm100~Nm140 ORGAN UY×128GAS-NY (#19) #16~#22	SCHMETZ UY128GAS (Nm130) Nm100~Nm140 ORGAN UY×128GAS-NY (#21) #16~#22	
Needle gauge	Jeedle gauge 3.2mm (1/8"), 4.0mm (5/32"), 4.8mm (3/16"), 5.6mm (7/32"), 6.4mm (1/4")		5.6mm (7/32"), 6.4mm (1/4"), 7.2mm (9/32"), 8.0mm (5/16"), 9.6mm (3/8")		
Stitch length	1.2~3	3.2mm	1.4~4.2mm		
Lift of the presser foot	10mm				
Thread take-up lever	Thread pulling cam type thread take-up lever	Needle bar thread take-up lever			
Circumference of tube at the needle entry	171mm		190mm		
Needle guard Longitudinally-fixed needle guard		Backward travelling needle guard			
Stitch adjusting system	n By push-button (with locking mechanism)				
Lubrication	Semi-automatic lubrication				
Lubricating oil	JUKI New Defrix Oil No.1 (equivalent to ISO VG7)				

# WHEN YOU PLACE ORDERS

Please note when placing orders, that the model name should be written as follows:





To order, please contact your nearest JUKI distributor.

Clot	Code	
Not pro		
V045	Rubber	V045R
V045	Steel	V045S
V046	Rubber	V046R
	Steel	V046S

Optional device			Code
Not provided			
Chain-off thread cutter AT27*1	Without cloth puller	Pedal switch type	F
		Knee switch type	G
	F 1/0.45	Pedal switch type	Α
	For V045	Knee switch type	Н
		Pedal switch type	В
	For V046	Knee switch type	J
Needle cooler (CL-3)			С
Needle cooler with folder air blow type			D
Silicon oil lubricating			E
Pneumatic auto-lifter AK81		Pedal switch type	Р
		Knee switch type	К
A + C + E + K			
A + D + E + K			
A + C + P			
H + C + E + P			<b>04</b> *2
J + C + P			<b>05</b> *2

<sup>1</sup> The knee switch for the chain-off thread cutter AT27 and that for the pneumatic auto-lifter AK81 cannot be installed simultaneously.

\*2 Codes "04" and "05" represent the combination for the MS-1261. When you need to use your machine in combination with other options, please contact your distributor.



#### JUKI CORPORATION HEAD OFFICE

JUKI CORPORATION HEAD OFFICE JUKI CORPORTION PARTING THE AD OFFICE I solution operates an environmental management system to promote and conduct the following as the company engages in the research, development, design, sales, distribution, and machines, industrial robots, etc., and in the provision of sales and maintenance services for data entry systems: "The development of products and engineering processes that are safe to the environment" "Green procurrement and green purchasing "Resource saving (reduction or pagers purchased, etc.) "Reduction and recycling of waste "Improvement of logistics efficiency (modal shift and improvement of packaging, packing, etc.)



8-2-1, KOKURYO-CHO, CHOFU-SHI, TOKYO 182-8655, JAPAN PHONE: (81) 3-3480-2357, 2358 FAX: (81) 3-3430-4909, 4914 http://www.juki.com

\* Specifications and appearance are subject to change without prior notice for improvement. \* Read the instruction manual before putting the machine into service to ensure safety. \* This catalog is printed on recycle paper.